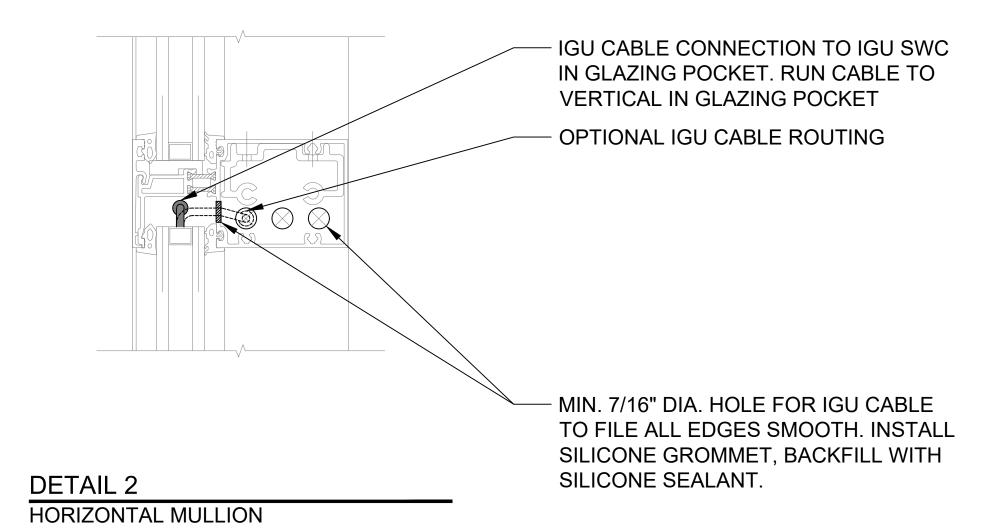
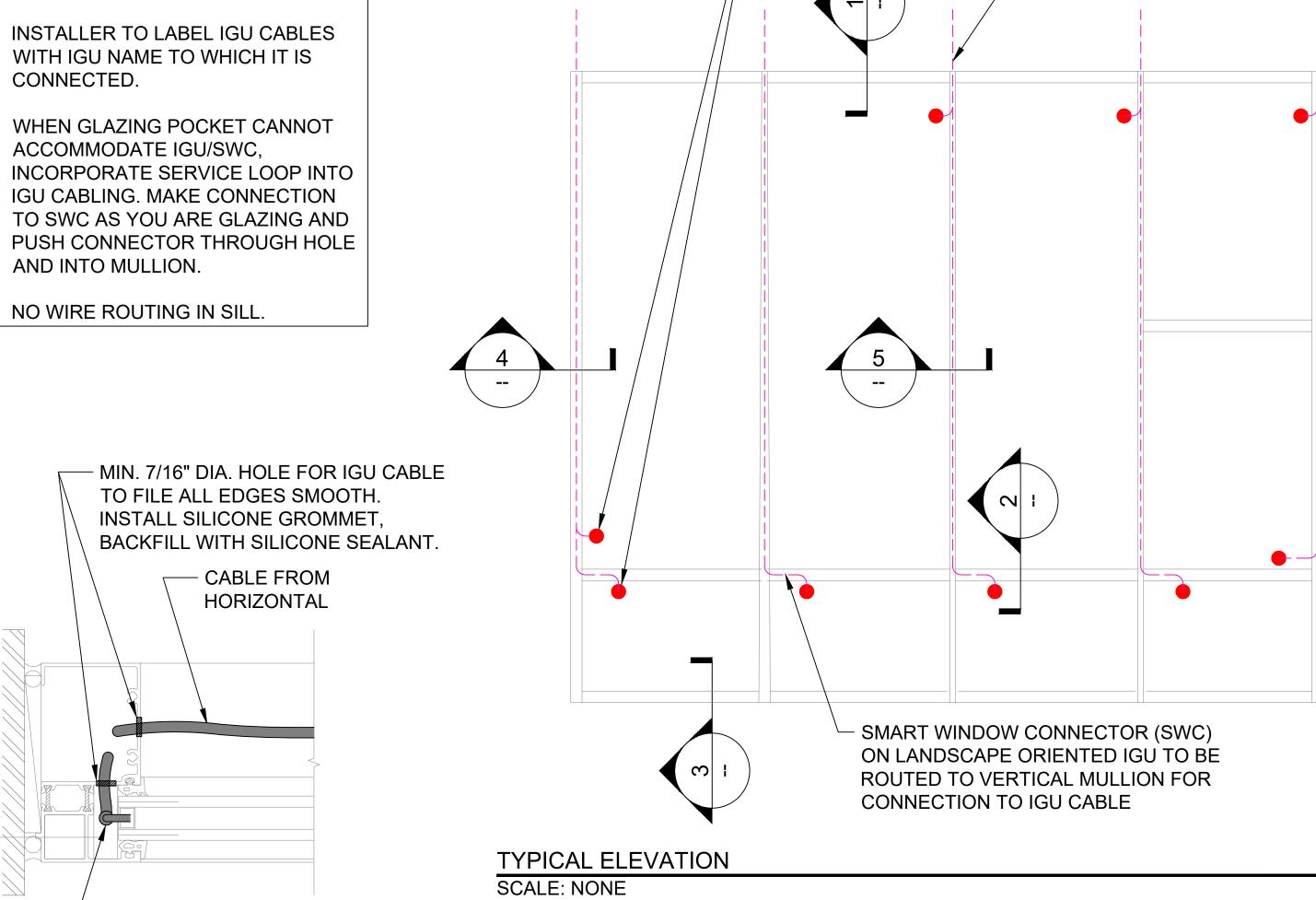


DETAIL 1 HEAD



**INSTALLER TO PROVIDE GROMMETS** AT ALL FRAME PENETRATIONS WHERE POSSIBLE TO AVOID CABLE DAMAGE. 2. INSTALLER TO LABEL IGU CABLES CONNECTED. ACCOMMODATE IGU/SWC, AND INTO MULLION. NO WIRE ROUTING IN SILL.



SUGGESTED SMART WINDOW

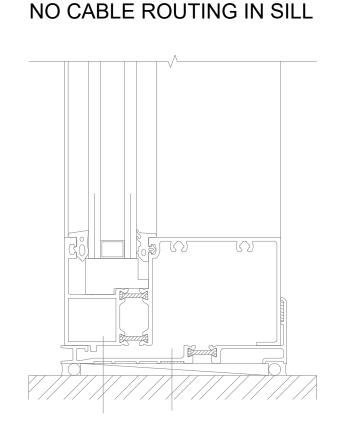
SUGGESTED IGU

CABLE ROUTING

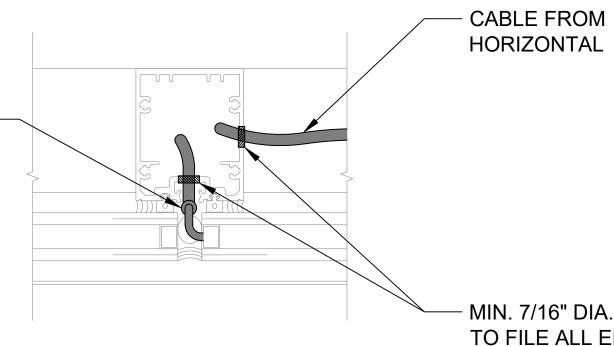
CONNECTOR (SWC)

ORIENTATIONS

view VIEW, INC.® 195 SOUTH MILPITAS BLVD. MILPITAS, CA 95035 v. 408/263.9200 www.viewglass.com



IGU CABLE CONNECTION TO IGU SWC IN BUTT JOINT. INSTALL SMALLER BACKER ROD TO ACCOMMODATE AS REQUIRED.



- IGU CABLE CONNECTION TO IGU

SWC IN GLAZING POCKET.

- MIN. 7/16" DIA. HOLE FOR IGU CABLE TO FILE ALL EDGES SMOOTH. INSTALL SILICONE GROMMET, BACKFILL WITH SILICONE SEALANT.

DETAIL 5 VERTICAL MULLION

DETAIL 4

LEFT JAMB

DETAIL 3

INSTALLATION DETAILS: FOR YWW 45 T SSG - WW

VIEW INC. CONFIDENTIAL: THIS DOCUMENT AND THE INFORMATION CONTAINED IN IT ARE CONFIDENTIAL, AND CANNOT BE COPIED OR DISCLOSED IN WHOLE OR IN PART WITHOUT THE EXPRESS WRITTEN CONSENT OF VIEW, INC.®